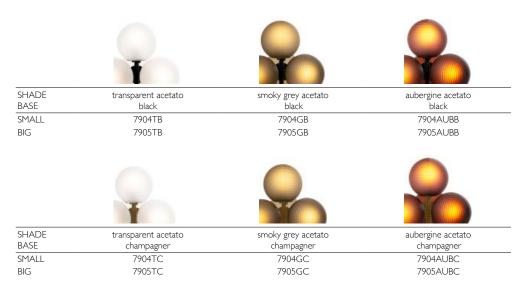
## stellar grape

by Sebastian Herkner FLOOR LIGHT



Raised up above the clouds on a simple black powder coated steel base, the stellar floor lamp will shine across your interior universe. A grouping of star-like spheres mixes frosted acetate illumination with a textured ripple. These handblown glass spheres offer the perfect mix of elegance and mystery for the rest of your interior to orbit.

## COLOURS + ART. NR



YEAR OF DESIGN 2019

## MATERIAL

handblown glass, coloured powder coated steel

**DIMENSIONS** (mm) SMALL Ø610 × 860 H BIG Ø610 × 1580 H (height can be customised)

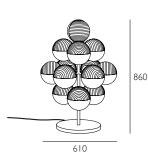
## **PRODUCT CHARACTERISTICS**

Each piece is created from handblown glass with a frosted acetate finish to one side. Bubbles, streaks and other variations in size and colour are part of production processes, and not defects in the design or production. The stand and base are produced from powder coated steel.

## ASSEMBLY REQUIRED Yes.

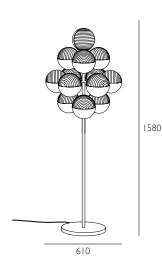
# pulpo

### stellar grape small FLOOR LIGHT



BASE steel, powder coated SHADE handblown glass, coloured CABLE textile, 4000 mm with foot dimmer and Euro-plug DIMENSIONS (mm) Ø 610 × 860 H (height can be customised)

## stellar grape big FLOOR LIGHT



#### BASE

steel, powder coated **SHADE** handblown glass, coloured **CABLE** 4000mm, with foot switch/dimmer and Euro plug **DIMENSIONS** (mm) Ø 610 × 1580 H (height can be customised)

#### LIGHT SOURCE

Bulbs: LED filament dimmable Bulb fitting: E27 Dimensions (mm): Ø45 × 75 H Power consumption: 4 Watt Voltage (V): 220–240; 50/60 Hz Lifetime: 30000 h Radiation angle: 360° Colour temperature: 2700 K Lumen: 330 Im Energy class: A<sup>+</sup> Finish: warm white



#### LIGHT SOURCE

Bulbs: LED filament dimmable Bulb fitting: E27 Dimensions (mm): Ø45 ×75 H Power consumption: 4 Watt Voltage (V): 220–240; 50/60 Hz Lifetime: 30000 h Radiation angle: 360° Colour temperature: 2700 K Lumen: 330 Im Energy class: A<sup>+</sup> Finish: warm white



#### **CARE INSTRUCTIONS**

Regular cleaning and maintenance is important in order to keep your pulpo product looking its best and to prolong its life. Always remove any kind of dirt as soon as possible. We recommend that you first test a small, invisible area to ensure that no colour change or damage arises to the product. Do not use materials for maintenance that contain abrasive agents or are basic, acid or organic.

#### METAL CLEANING STEEL POWDER COATED

For dusting and light cleaning of the base, use a soft and dry cloth. For further cleaning, gently wipe the surface with a soft cloth wrung in clean water and a neutral detergent or soap flakes of good quality. Dry immediately afterwards with a soft, dry and clean cloth. For the best maintenance of the product, care for it regularly, protect it against direct sunlight and heat, and try to keep it away from moisture, grease, and other dirt. Furthermore, protect the surfaces against sharp objects and other that might scratch.

#### **GLASS CLEANING**

For dusting and light cleaning of glass use a soft, dry cloth. For further cleaning gently wipe the surface with a soft cloth wrung in clean water and a non-abrasive commercial glass cleaner. Dry immediately afterwards with a soft, dry and clean cloth. Please note that bubbles, streaks and other variations in size and colour are part of the production process, and not defects of the design or production of handmade glass.